Data Structures: An Abstract View

SEC-107: Fundamental Data Structures and Algorithms

Pasin Manurangsi

Abstract data type (aka Interface / API)

- Specifications
- Which data can be stored
- Which operations are supported & what are the behaviors of those operations

"Problem statement"

ADT is useful as abstraction for building algorithm on top of it

- Data Structure

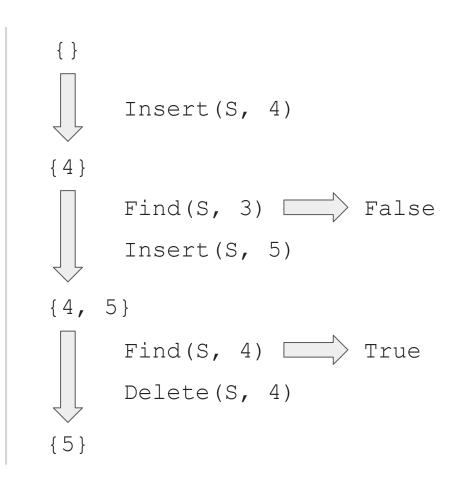
- Description of how the data is kept in memory
- Algorithms for performing each operation

"Solution"

Different data structures for the same ADT can have different running time

Example ADT: Set

- Set S of items
- Operations support:
 - o Search(S, k):
 - Return whether k belongs to the set
 - o Insert(S, x):
 - Insert item x into the set
 - Delete(S, x):
 - Remove item x from the set if it belongs to the set



Example ADT: Set

- Set S of items
- Operations support:
 - o Search(S, k):
 - Return whether k belongs to the set
 - o Insert(S, x):
 - Insert item x into the set
 - Delete(S, x):
 - Remove item x from the set if it belongs to the set

Example Application

Implement a system for registering users

Register (emailAddress) should register the user if the email address has not been registered before.

Register(emailAddress):
 If Search(S, emailAddress):
 Return False // Fail
 Insert(S, userEmailAddress)
 Return True // Succeed

Time complexity depends on the data structure for set... Will come back to this later

Queue, Stack & Linked List

SEC-107: Fundamental Data Structures and Algorithms

Pasin Manurangsi

(ADT) Queue

- Queue of items
- Operations support:
 - Enqueue(Q, x):
 - Add x to the back of the queue
 - Dequeue(Q):
 - Remove the item at the front of the queue
 - Return that item
 - If empty, return NULL
 - Front(Q):
 - Return item at the front of the queue (without removing it)

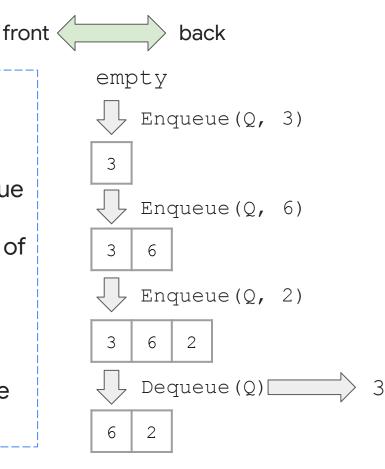


First-In First-Out (FIFO)

(ADT) Queue

- Queue of items
- Operations support:
 - Enqueue(Q, x):
 - Add x to the back of the queue
 - Dequeue(Q):
 - Remove the item at the front of the queue
 - Return that item
 - If empty, return NULL
 - Front(Q):
 - Return item at the front of the queue (without removing it)

First-In First-Out (FIFO)



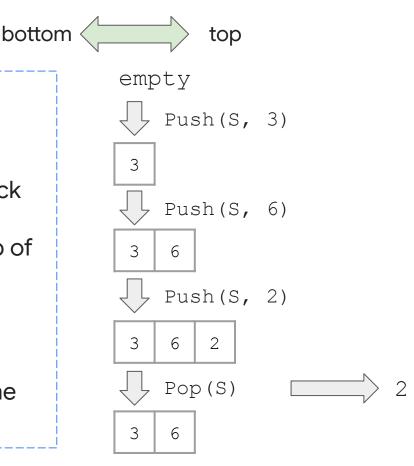
- Stack of items
- Operations support:
 - Push(S, x):
 - Add x to the top of the stack
 - Pop(S):
 - Remove the item at the top of the stack
 - Return that item
 - If empty, return NULL
 - Top(S):
 - Return item at the top of the stack (without removing it)



Last-In First-Out (LIFO)

- Stack of items
- Operations support:
 - Push(S, x):
 - Add x to the top of the stack
 - Pop(S):
 - Remove the item at the top of the stack
 - Return that item
 - If empty, return NULL
 - Top(S):
 - Return item at the top of the stack (without removing it)

Last-In First-Out (LIFO)



- Stack of items
- Operations support:
 - Push(S, x):
 - Add x to the top of the stack
 - Pop(S):
 - Remove the item at the top of the stack
 - Return that item
 - If empty, return NULL
 - Top(S):
 - Return item at the top of the stack (without removing it)

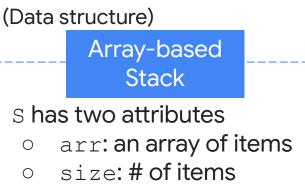
(Data structure)

Array-based Stack

- S has two attributes
 - o arr: an array of items
 - size: # of items
- Manipulate these correctly for each operation

```
Initialize(S):
   Create S.arr of size 5
   S.size = 0
```

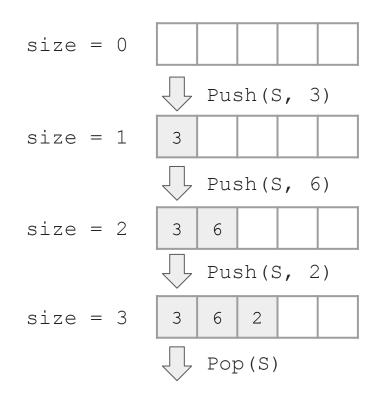
Last-In First-Out (LIFO)

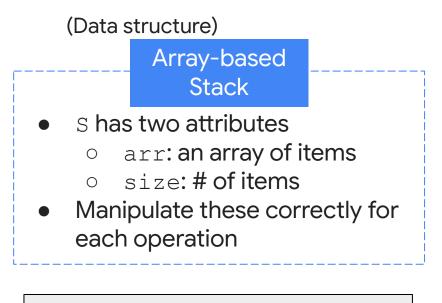


• Manipulate these correctly for each operation

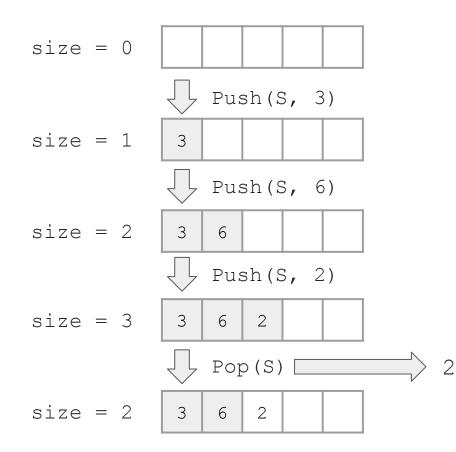
Initialize(S): Create S.arr of size <mark>5</mark> S.size = 0

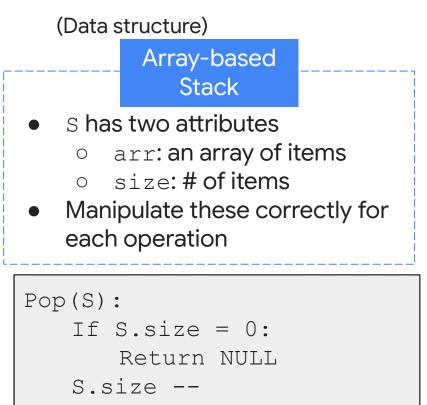
5 can be changed to arbitrary number of items we expect the stacks to hold





Push(S, x):
 S.arr[S.size] = x
 S.size ++





Return S.arr[S.size]

(ADT) Queue


- Queue of items
- Operations support:
 - Enqueue(Q, x):
 - Add x to the back of the queue
 - Dequeue(Q):
 - Remove the item at the front of the queue
 - Return that item
 - If empty, return NULL
 - Front(Q):
 - Return item at the front of the queue (without removing it)

First-In First-Out (FIFO)

Array-based

Queue Attempt I

- Q has two attributes
 - arr: an array of items
 - > size: # of items
- Manipulate these correctly for each operation



Enqueue (Q, 3)

(Data structure)

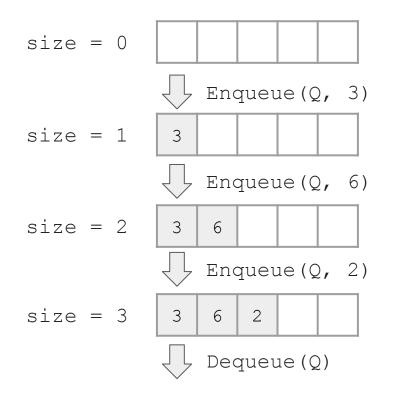
Array-based Queue Attempt I

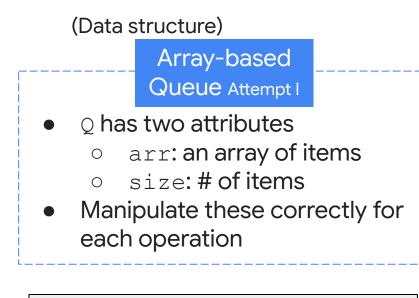
• Q has two attributes

o arr: an array of items

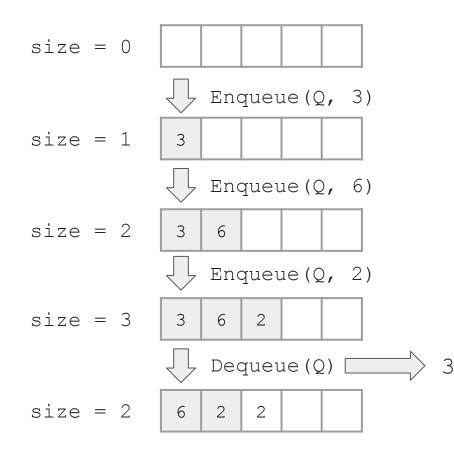
- size: # of items
- Manipulate these correctly for each operation

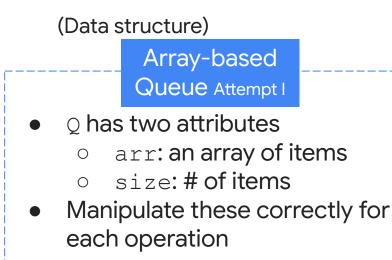
Initialize(Q):
 Create Q.arr of size 5
 Q.size = 0



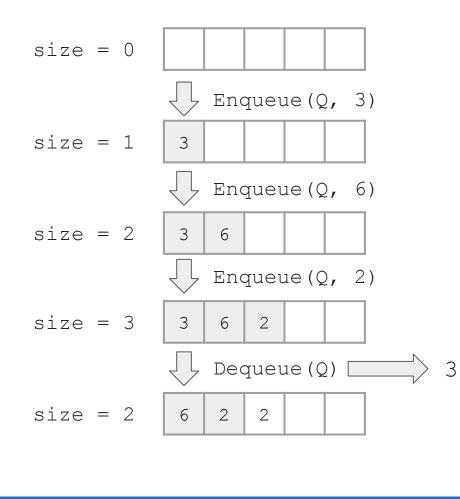


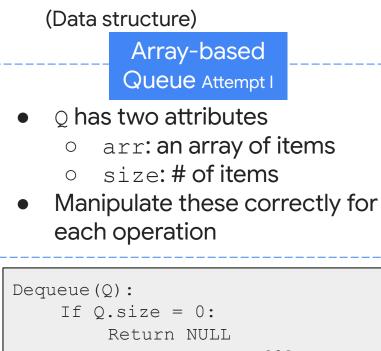
Enqueue(Q, x): Q.arr[Q.size] = x Q.size ++

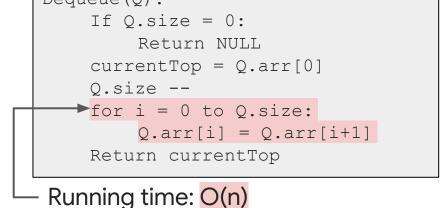


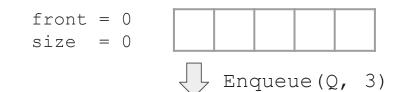


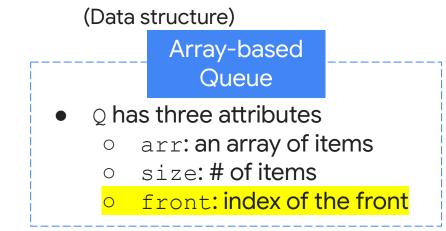
```
Dequeue(Q):
    If Q.size = 0:
        Return NULL
    currentTop = Q.arr[0]
    Q.size --
    for i = 0 to Q.size:
        Q.arr[i] = Q.arr[i+1]
    Return currentTop
```

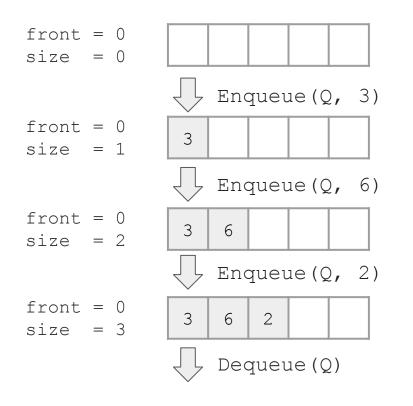


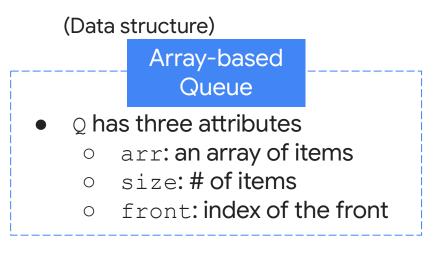




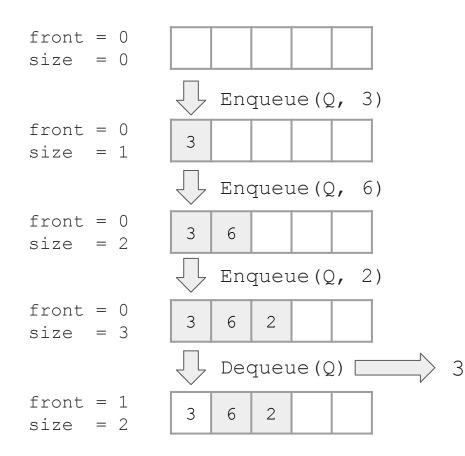


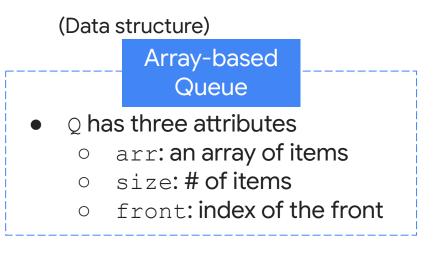




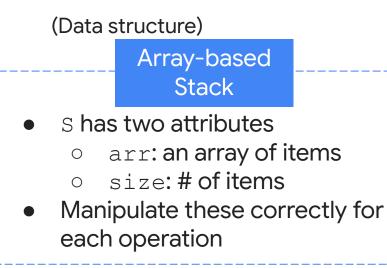


```
Enqueue(Q, x):
   Q.arr[Q.front+Q.size] = x
   Q.size ++
```





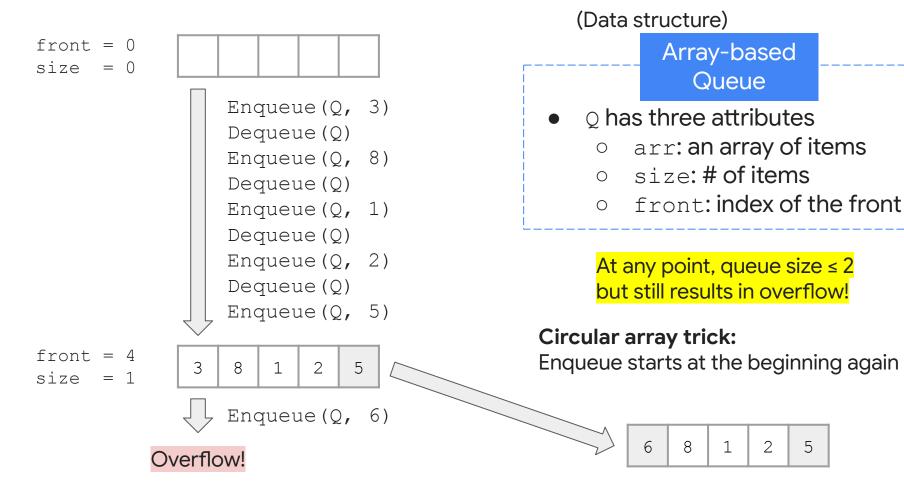
Dequeue(Q):	
If Q.size = 0:	
Return NULL	
Q.front ++	
Q.size	
Return Q.arr[Q.front-1]	



Initialize(S):
 Create S.arr of size 5
 S.size = 0

How about queue? If queue size is always ≤ 5, is our data structure ok?

5 can be changed to arbitrary number of items we expect the stacks to hold



5

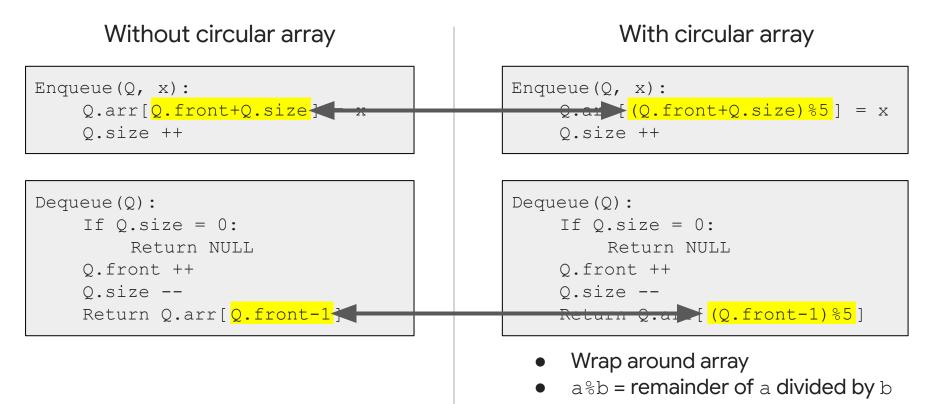
Circular-Array Trick for Queue

Without circular array

```
Enqueue(Q, x):
   Q.arr[Q.front+Q.size] = x
   Q.size ++
```

```
Dequeue(Q):
    If Q.size = 0:
        Return NULL
    Q.front ++
    Q.size --
    Return Q.arr[Q.front-1]
```

Circular-Array Trick for Queue



SEC-107: Fundamental Data Structures and Algorithms

Pasin Manurangsi

Array-based data structures

- Easy to implement
- X Need to know data size beforehand
- X Need careful overflow handling



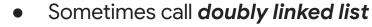
Stack

- S has two attributes
 - o arr: an array of items
 - > size: # of items
- Manipulate these correctly for each operation

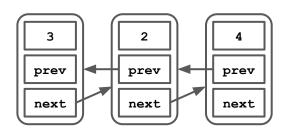
Initialize	(S):			
Create	S.arr	of	size	<mark>5</mark> -
S.size	= 0			

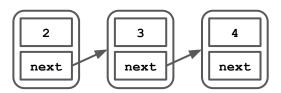
5 can be changed to arbitrary number of items we expect the stacks to hold

- Each element has 3 attributes:
 - item: item at this element
 - prev: pointer to previous element
 - o next: pointer to next element
- The linked list L then has two attributes:
 - head: the first element in L
 - tail: the last element in L

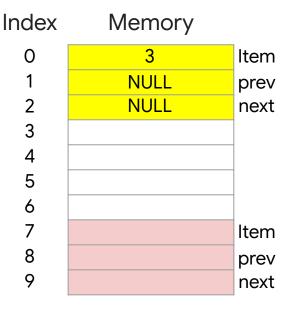


- Other variants:
 - Singly linked list: not store prev
 - Sorted linked list: items are sorted

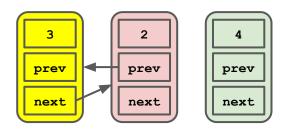


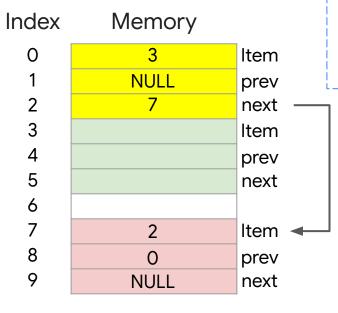


3 prev next 2 prev next

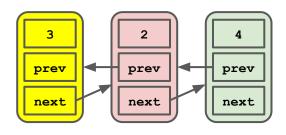


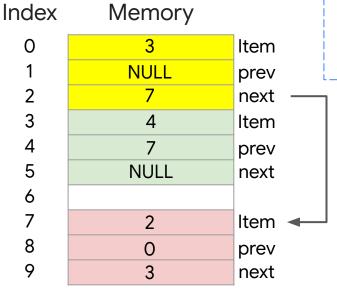
- Each element has 3 attributes:
 - item: item at this element
 - prev: pointer to previous element
 - o next: pointer to next element
- The linked list $\[\]$ then has two attributes:
 - head: the first element in L
 - tail: the last element in L
 - Sometimes call *doubly linked list*
 - Other variants:
 - Singly linked list: not store prev
 - Sorted linked list: items are sorted





- Each element has 3 attributes:
 - item: item at this element
 - prev: pointer to previous element
 - o next: pointer to next element
- The linked list $\[\]$ then has two attributes:
 - head: the first element in L
 - tail: the last element in L
 - Sometimes call *doubly linked list*
 - Other variants:
 - Singly linked list: not store prev
 - Sorted linked list: items are sorted



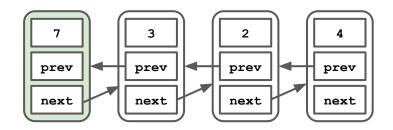


- Each element has 3 attributes:
 - item: item at this element
 - prev: pointer to previous element
 - o next: pointer to next element
- The linked list L then has two attributes:
 - head: the first element in L
 - tail: the last element in L
 - Sometimes call *doubly linked list*
 - Other variants:
 - Singly linked list: not store prev
 - Sorted linked list: items are sorted

- Each element has 3 attributes:
 - item: item at this element
 - prev: pointer to previous element
 - next: pointer to next element
- The linked list L then has two attributes:
 - head: the first element in L
 - tail: the last element in L

```
Initialize(L):
L.head = NULL
L.tail = NULL
```

Insert(L, 7)



Linked List

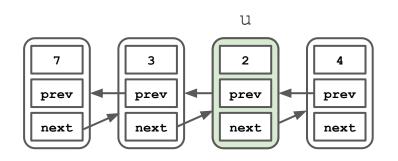
- Each element has 3 attributes:
 - item: item at this element
 - prev: pointer to previous element
 - next: pointer to next element
- The linked list L then has two attributes:
 - head: the first element in L
 - tail: the last element in L

```
Specification
```

• Insert(L, x): insert item x to the beginning of the list

```
Insert(L, x):
   Create a new element u
   u.item = x
   u.prev = NULL
   u.next = L.head
   L.head.prev = u
   L.head = u
```

Delete(L, u)



Linked List

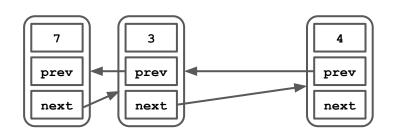
- Each element has 3 attributes:
 - item: item at this element
 - prev: pointer to previous element
 - next: pointer to next element
- The linked list L then has two attributes:
 - head: the first element in L
 - tail: the last element in L

Specification

• Delete(L, u): delete element u from the list

```
Delete(L, u):
Remove node u from memory
```

Delete(L, u)



Linked List

- Each element has 3 attributes:
 - item: item at this element
 - prev: pointer to previous element
 - next: pointer to next element
- The linked list L then has two attributes:
 - head: the first element in L
 - tail: the last element in L

```
Delete(L, u):
    If u.prev != NULL:
        u.prev.next = u.next
    else:
        L.head = u.next
    If u.next != NULL:
        u.next.prev = u.prev
    Remove node u from memory
```

Specification

• Delete(L, u): delete element u from the list

Pasin Manurangsi

- Stack of items
- Operations support:
 - Push(S, x):
 - Add x to the top of the stack
 - Pop(S):
 - Remove the item at the top of the stack
 - Return that item
 - If empty, return NULL
 - Top(S):
 - Return item at the top of the stack (without removing it)

```
Last-In First-Out (LIFO)
```

(Data structure)

Linked List-based

Stack

 ${\tt S}$ has one attribute: a linked-list ${\tt L}$

Initialize(S):
 S.L = new linked list

Push(S, x):

```
Insert(S.L, x)
```

```
Pop(S):
    If S.L.head = NULL:
        Return NULL
        topItem = S.L.head.item
        Delete(S.L, S.L.head)
        Return topItem
```

(ADT) Queue

- Queue of items
- Operations support:
 - Enqueue(Q, x):
 - Add x to the back of the queue
 - Dequeue(Q):
 - Remove the item at the front of the queue
 - Return that item
 - If empty, return NULL
 - Front(Q):
 - Return item at the front of the queue (without removing it)

```
First-In First-Out (FIFO)
```

(Data structure)

Linked List-based

Queue

 ${\tt Q}$ has one attribute: a linked-list ${\tt L}$

Initialize(Q):
 Q.L = new linked list

Enqueue(Q, x): Insert(Q.L, x)

```
Dequeue(Q):
    If Q.L.tail = NULL:
        Return NULL
    frontItem = Q.L.tail.item
    Delete(S.L, S.L.tail)
    Return frontItem
```

Linked List

- Each *element* has 3 attributes:
 - item: item at this element
 - prev: pointer to previous element
 - o next: pointer to next element
- The linked list L then has two attributes:
 - head: the first element in L
 - tail: the last element in L

Linked List-based data structures

- Does not need data size beforehand
- \mathbf{X} Harder to implement
- \mathbf{X} Sometimes result in more overhead in
- running time & memory (to manipulate
- pointers / allocate new element)

Time Complexity

Data Structure	Push / Enqueue	Pop / Dequeue
Array-based Stack	O(1)	O(1)
Array-based Queue Attempt I	O(1)	O(n)
Array-based Queue	O(1)	O(1)
Linked List-based Stack	O(1)	O(1)
Linked List-based Stack	O(1)	O(1)

n = number of items in the data structure

Brain Teasers

- 1. Can you implement stack using 2 queues?
 - a. Suppose that the queue supports O(1)-time operations.
 What is the running time complexity of your stack?
- 2. How about the opposite? Can you implement queue using 2 stacks?